

The ACS Pro Series 2000® is the only quick coupler system that allows complete interchangeability of attachments among wheel loaders from any manufacturer. The compact design balances strength with performance, keeping the payload close to the loader. The Pro Series 2000® features the ACS original single-point hookup. These features have given the patented ACS Quick Coupler system a reputation for being the best in the world.

Quality That Works









profiled shape fits the contour of the bucket and keeps the load close to increasing your payload - the best in the industry!



- 1 The "ACS Exclusive" self-aligning single-point hookup provides fast, smooth coupling to any attachment – even on rough, uneven terrain. Instead of trying to line up your loader to attach into two hooks, the operator only has to attach into one – the coupler does the rest!
- 2 The ACS open frame construction allows the operator to clearly see when coupling and uncoupling attachments. Hydraulic actuation allows the operator to lock and unlock the coupler from the cab with no need for assistance.
- 30 Over 300 square inches of structure are in contact between the ACS Quick Coupler and the loader attachment. The coupler system is strong, tight and durable...no twisting or bending even under the heaviest of loads. Face plate contact evenly distributes the forces from the attachment. The result is long, trouble free Quick Coupler life.
- 4 ACS Quick Couplers come complete with all plumbing and valving required to operate the Quick Coupler system. ACS Quick Couplers are engineered to run off existing loader hydraulic systems.

Turn any wheel loader into a tool-carrier with ACS's full line of coupler-equipped attachments. With the flexibility of different attachments, loaders become as versatile as job sites demand. And, with Pro Series 2000® interchangeability, you can easily exchange attachments among various brands of loaders.

PRO SERIES 2 0 0 0

The Quick Coupler System that interchanges attachments no matter which loader you own.


The Pro Series 2000® coupler is designed for both 3-Arm and 4-arm loaders. This patented state of the art coupler incorporates design features that translate into specific user benefits, such as:

- Single point hookup...operator friendly, truly "quick" coupling
- Lowest CG Extension in the Industry...maximize loader payload
- Open frame design...attachment visibility
- Attachment interchangeability...simplifies attachment inventory

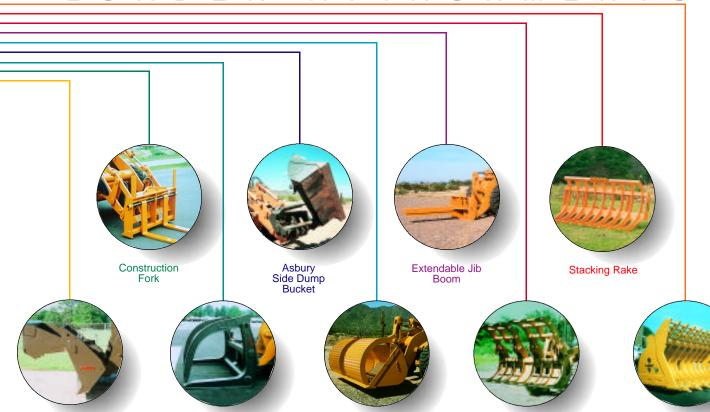
The Pro Series 2000® coupler design permits similarly sized loaders to share the same attachments, no matter which manufacturer. Now you can make loader purchasing decisions on loader performance and dealer support, and still have attachment interchangeability.

With innovative engineering, service and performance advantages found only at ACS, the Pro Series 2000® Quick Coupler System has become the first industry standard coupler system on the market today... and your preferred choice.

Patent #4,963,071



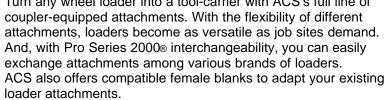
A D E R A T T A C H M E N T




Trash Grapple

Top Clamp

Skeleton Rock Bucket



SERIES 1 0 0



The Quick Coupler System with more years of proven performance than any other on the market today.

We established our reputation as the leader in attachment changeover technology with the ACS Series 1000 Loader Coupler System. Highly regarded for its dependability, the Series 1000 Coupler System is available for all 4-arm and Z-bar wheel and track loaders and tractor-loader-backhoes...even motor graders.

The Series 1000 coupler was the innovator for the quick coupler industry, introducing the "single-point hookup" to the marketplace. The Series 1000 also features an open frame design, full faceplate contact, and heavy-duty construction. It is suitable for crawler loaders, larger (5 yard and up) wheel loaders, motor graders.

Since 1968, the ACS Series 1000 Coupler System has provided outstanding service for thousands of contractors, municipalities, utilities, state agencies and all branches of the military.









ACS

Products

Wheel & Crawler Loaders

Manual Coupler Systems
Automatic Coupler Systems
General Purpose Buckets
Multi-Purpose (4-in-1) Buckets
Light Material Buckets
Side Dump Buckets
Rock Buckets
Spade Nose Buckets
Coal & Stockpile Buckets
Construction Forks
Wide Carriage Log & Lumber Forks
Double Top Clamp Forks
Paddle Top Clamp Forks
Pipe Grapple Forks
Hydraulic Adjustable Forks
Logging Forks
Car Body Forks
Stacking Rakes
Clearing Rakes
Top Clamp Rakes
Extendable Jib Booms

Railcar Couplers Trash Grapple Buckets Scrap Grapple Buckets Barrel Handler

Tractor-Loader-Backhoes

Automatic Coupler Systems
Manual Coupler Systems
Utility Forks
Low Profile I.T.A. Forks
High Frame Construction Forks
Wide Carriage Forks
Top Clamp Forks
General Purpose Buckets
Multi-Purpose (4-in-1) Buckets
Light Material Buckets
Snow Buckets
Trash Grapple Buckets
Scrap Grapple Buckets
Side Dump Buckets
Top Clamp Rakes
Backfill Blades
Extendable Jib Booms

Loader Rakes Hydraulic Thumbs Mechanical Thumbs Rakes Grapples Backhoe Buckets Backhoe Couplers

Excavators/Compact Excavators

Hydraulic Coupler Systems
Manual Coupler Systems
Hydraulic Thumbs
Manual Thumbs
Grapples
Rotating Grapples
Rakes
Ripper Tooth
General Duty Buckets
Heavy Duty Buckets
Poly-lined Buckets
Severe Duty Buckets
Clean-out Buckets
Stump Shears

Dozers/Graders

Blade Rakes Low Profile Radial Rippers Trunnion Radial Rippers Parallel Rippers Adjustable Parallel Rippers

American Coupler Systems®

MANN

PROGRESSIVE ATTACHMENTS

ASBURY

SABINE

Distributed By:



Backfill Blades

Corporate Office: 2151 Mogadore Road Kent, Ohio 44240-0810 800-321-2348 Fax: 330-678-0859 ACS Northwest: 19602 60th Avenue, N.E. Arlington, Washington 98223 800-688-6266 Fax: 360-474-9941

www.acs-coupler.com

QCS/WCL-6/01-5.0M